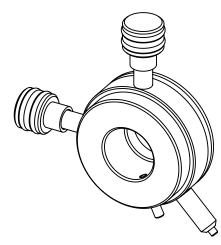
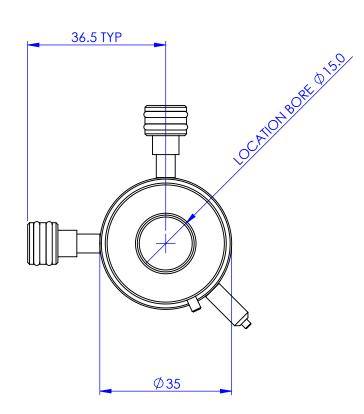
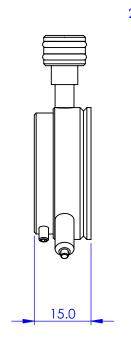
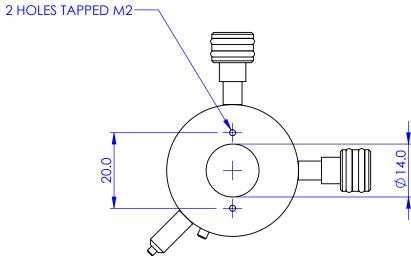
		REVISIONS		
	REV.	DESCRIPTION	DATE	APPROVED











PROPRIETARY AND CONFIDENTIAL COPYRIGHT ELLIOT SCIENTIFIC Ltd.

THE INFORMATION CONTAINED IN THIS DRAWING IS THE SOLE PROPERTY OF ELLIOT SCIENTIFIC LTD. REPRODUCTION IN PART OR AS A WHOLE WITHOUT WRITTEN PERMISSION IS PROHIBITED.

DIMENSIONS ARE IN mm
GENERAL TOLERANCES: ± 0.1
ANGULAR TOLERANCES: ±
SURFACE FINISH:
ALL BURRS, SHARP EDGES
AND CORNERS TO BE
REMOVED

MATERIAL STAINLESS STEEL

FINISH S

DO NOT SCALE DRAWING

Elliot Scientific

CENTRING MOUNT
SIZE A4 DWG. NO. MDE250-S-15

SCALE:1:1

THIRD ANGLE PROJECTION SHEET 1 OF 1