

Company Profile

Elliot Scientific is a major supplier of Opto-Mechanic components and systems under the Elliot|Martock and Elliot Scientific brands to the Scientific, Research and Industrial communities. In addition, we supply world-class Laser, Cryogenic, Magnetic, Telecom and Datacom systems sourced from many British, North American, European and Far Eastern companies.

Elliot Scientific is uniquely positioned to assist customers by being able to:

- Supply competitive components and systems
- Source, integrate and manufacture complex systems
- Design and manufacture for Custom or OEM requirements

Elliot|Martock

Martock Design became a wholly owned subsidiary of Elliot Scientific in 2003 following thirty years at the forefront of design, development and manufacture of high quality precision instruments and equipment. That tradition continues today as we continually strive to improve and expand the ranges of Elliot|Martock and Elliot Scientific own brand products.

These include our award winning optical tweezer systems, the lab essentials mirror mount range, fibre positioning components, waveguide manipulators, automated alignment systems, micropositioners and other class-leading products.

All of our customers - from academic institutions and government agencies through to commercial researchers and industry - are provided with the highest levels of service backed up by solid technical support from our team of experienced engineers.

Solution Science for Research and Industry

We pride ourselves in offering Solution Science for Research and Industry. We employ the bestqualified staff and scientists to help you sift through the multitude of options available to get the equipment and systems that match your needs. That's **Solution Science**.

Staff

We employ PhD level physicists, scientists and mechanical design engineers to assist you with your product search or application, and to ensure that our advice is correct and balanced. Many of the team have been with us for over ten years, bringing with them a huge amount of experience for you to tap into.

Quality

We have been BS EN ISO 9002 registered since 1993 and BS EN ISO 9001 registered since 2003. We understand the need for continual improvement in services and traceability, both in distribution and manufacture. Our commitment to this ensures our standards are the highest in our industry.

Catalogue & Custom Manufacturing

This catalogue only gives an overview of our extensive range. If you cannot find what you are looking for here, why not phone, fax or e-mail us. Many products have been supplied that started as ideas and concepts requested by customers requiring tailored manipulation systems. With our innovative design experience, we can offer unique solutions in opto-mechanical positioning and control systems. We are here to help you find the right products to meet your requirements.

Elliot Scientific Limited

3 Allied Business Centre, Coldharbour Lane, Harpenden, AL5 4UT Tel. +44 (0)1582 766300 Fax. +44 (0)1582 766340 Eml. sales@elliotscientific.com

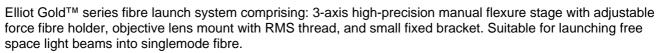
Registered in England No. 2460146 VAT Registration No. GB 540 1277 78 WEEE Registration No. WEE/DF0052TQ



MDE510 Fibre Launch System with High-Precision Adjusters

ELLIOT MARTOCK

- 20 nm resolution with patented† high resolution adjusters
- Ultra-stable patented⁺⁺ design XYZ flexure stage
- Suitable for singlemode fibre (125/250 µm cladding/jacket)
- Orthogonal alignment grooves
- 2 mm travel per axis
- 4.5 kg load capacity



All accessories are compatible with the Elliot Gold[™] series flexure stages. The optical axis height is 18 mm above the platform surface and on the centre line of the location slot. Where necessary a locating tongue forms part of the accessory.

A standard clamp system is used and is supplied with the flexure stages and accessory platforms. The clamp set (MDE154) is available separately if required.

System Constituents: MDE710 Adjustable force fibre holder MDE330 Elliot Gold[™] series XYZ High Precision Flexure Stage MDE216 High precision manual adjusters (x3) MDE154 Clamp Set MDE150 Objective mount (RMS thread) MDE148 Small fixed bracket

Specifications

Configuration	Right handed version
Fibre holder (Standard)	Double V-groove & clamp arms for 125/250 µm cladding/jacket fibre. Spring- loaded clamp arm force adjusts from 25 to 125 g
Fibre holder (Variants)	FC mount: Specify MDE510FC SMA mount: Specify MDE510SMA
Adjuster Type	Three high precision adjusters (Model MDE216) utilising a patented† lever system with rotary fine and coarse control
Stage travel	2 mm in X, Y and Z axes
Resolution	20 nm
Load capacity	4.5 kg
Arcuate Displacement	X axis 20 μ m, Y and Z axes 14 μ m (at maximum range of travel)
Optical axis	94 mm above the bottom of the stage
Objective mount	Removable stainless steel sleeve with RMS thread (0.800"-36). Allows on- axis adjustment and exchange of objectives or suitably mounted aspheric or ball lenses

Options

Left-handed version (to special order) Custom sized V-grooves

† Patent Nos. GB 2152616B & USA 4617833 †† Patent Nos. GB 2129955B & USA 4635887

sales@elliotscientific.com

www.elliotscientific.com

	88.0			MDE710 3 1 FIBRE HOLDER * MDE173 not included in MDE510	5 4 2 - 1 1 1 1	PART NO. ITEM NO. DTY. DESCRIPTION
PROPRIETARY AND CONFIDENTIAL COPYRIGHT ELLIOT SCIENTIFIC LID. THE INFORMATION CONTAINED IN THIS DRAWING IS THE SOLE PROPERTY OF ELLIOT SCIENTIFIC LTD. REPRODUCTION IN PART OR AS A WHOLE WITHOUT WRITTEN PERMISSION IS PROHIBITED.	4	94.0	(4)			
DIMENSIONS ARE IN mm GENERAL TOLERANCES: ± 0.1 ANGULAR TOLERANCES: ± SUFFACE FINISI: ALL BURRS, SHARP EDGES AND CORNERS TO BE REMOVED	110.0					
HOR HOR OP/08/2010	<u>+</u>		ω			REV. DES
FIBRE LAUNCH SYSTEM SZE A4 DWG. NO. MDE510 SCALE12						DESCRIPTION
						DATE AP
SHEET 1 OF 1						APPROVED

REVISIONS



MDE511 Fibre Launch System with Simple Adjusters

- Suitable for multimode fibre (125 µm)
- Orthogonal alignment grooves
- 200 nm resolution with 2 mm travel per axis
- 4.5 kg load capacity
- Ultra-stable patented† design XYZ flexure stage



Elliot Gold[™] series fibre launch system comprising: 3-axis simple manual flexure stage with basic fibre holder, objective lens mount with RMS thread, and small fixed bracket. Suitable for launching free space light beams into multimode fibre.

All accessories are compatible with the Elliot Gold[™] series flexure stages. The optical axis height is 18 mm above the platform surface and on the centre line of the location slot. Where necessary a locating tongue forms part of the accessory.

A standard clamp system is used and is supplied with the flexure stages and accessory platforms. The clamp set (MDE154) is available separately if required.

System Constituents:

MDE711 Fibre holder

MDE330 Elliot Gold[™] series XYZ High Precision Flexure Stage

MDE217 Manual adjusters 0.25 pitch (x3)

MDE154 Clamp Set

MDE150 Objective mount (RMS thread)

MDE148 Small fixed bracket

Specifications

-	
Configuration	Right handed version
Fibre holder	Single V-groove to suit 125 µm fibre with magnetic clamping arm.
Adjuster Type	Three imple manual adjusters, 0.25 pitch (Model MDE217)
Stage travel	2 mm in X, Y and Z axes
Resolution	200 nm
Load capacity	4.5 kg
Arcuate Displacement	X axis 20 μ m, Y and Z axes 14 μ m (at maximum range of travel)
Optical axis	94 mm above the bottom of the stage
Objective mount	Removable stainless steel sleeve with RMS thread (0.800"-36). Allows on- axis adjustment and exchange of objectives or suitably mounted aspheric or ball lenses

Options

Left-handed version (to special order) Custom sized V-grooves

† Patent Nos. GB 2129955B & USA 4635887

For the latest price, contact us today.

sales@elliotscientific.com



MDE520 High-Precision Polarisation Maintaining Fibre Launch System



ELLIOT MARTOCK

• 5 arc seconds rotational resolution

- Orthogonal alignment grooves
- 2 mm travel per axis
- Suitable for PM fibre (125/250 µm cladding/jacket)
- Ultra-stable patented† design XYZ flexure stage
- 20 nm linear resolution with patented⁺⁺ high resolution
- adjusters

Elliot Gold[™] series polarisation maintaining (PM) fibre launch system comprising: 3-axis high precision flexure stage with high precision fibre rotator, objective lens mount with RMS thread, and large fixed bracket. Suitable for launching free space light beams into PM fibre.

PM fibre requires that the roll axis be adjusted to ensure correct alignment of the laser polarisation and fibre polarisation axes.

All accessories are compatible with the Elliot Gold[™] series flexure stages. The optical axis height is 18 mm above the platform surface and on the centre line of the location slot. Where necessary a locating tongue forms part of the accessory.

A standard clamp system is used and is supplied with the flexure stages and accessory platforms. The clamp set (MDE154) is available separately if required.

System Constituents: MDE717 High precision fibre rotator MDE330 Elliot Gold[™] series XYZ High Precision Flexure Stage MDE216 High precision manual adjusters (x3) MDE154 Clamp Set x 2 MDE150 Objective mount (RMS thread) MDE147 Large fixed bracket

Specifications

Configuration	Right handed version
Fibre holder	Double V-groove & clamp arms for 125/250 µm cladding/jacket fibre. Spring- loaded clamp arm force adjusts from 25 to 125g
Fibre rotation	Full 360° rotation Engraved scale \pm 90° Vernier reads to 30 arc minutes Fine adjustment screw with 5 arc seconds resolution Range \pm 5° V-block preset on axis with < 1 µm concentricity error V-block can be re-centred by user
Adjuster Type	Three high precision adjusters (Model MDE216) utilising a patented ⁺⁺ lever system with rotary fine and coarse control
Resolution	20 nm
Load capacity	4.5 kg
Arcuate Displacement	X axis 20 μ m, Y and Z axes 14 μ m (at maximum range of travel)
Optical axis	94 mm above the bottom of the stage
Objective mount	Removable stainless steel sleeve with RMS thread (0.800"-36). Allows on- axis adjustment and exchange of objectives or suitably mounted aspheric or ball lenses

Options

Left-handed version (to special order) Custom sized V-grooves



MDE521 Standard Polarisation Maintaining Fibre Launch System



ELLIOT

~ 0.1 degrees rotational resolution Suitable for PM fibre (125 µm)

- Suitable for PM fibre (125 µm)
 Orthogonal alignment grooves
- Onnogonal alignment group
 200 pm resolution
- 200 nm resolution
- 2 mm travel per axis
- 4.5 kg load capacity
- Ultra-stable patented† design XYZ flexure stage

Elliot Gold[™] series polarisation maintaining (PM) fibre launch system comprising: 3-axis simple manual flexure stage with standard fibre rotator, objective lens mount with RMS thread, and small fixed bracket.

PM fibre requires that the roll axis be adjusted to ensure correct alignment of the laser polarisation and fibre polarisation axes.

All accessories are compatible with the Elliot Gold[™] series flexure stages. The optical axis height is 18 mm above the platform surface and on the centre line of the location slot. Where necessary a locating tongue forms part of the accessory.

A standard clamp system is used and is supplied with the flexure stages and accessory platforms. The clamp set (MDE154) is available separately if required.

System Constituents:

MDE718 Fibre rotator MDE330 Elliot Gold[™] series XYZ High Precision Flexure Stage MDE217 Manual adjusters 0.25 pitch (x3) MDE154 Clamp Set

MDE150 Objective mount (RMS thread)

MDE148 Small fixed bracket

Specifications

Configuration	Right handed version
Fibre holder	V-groove & single clamp arm for 125 µm fibre. Spring-loaded clamp arm force adjusts from 25 to 125 g
Fibre rotation	Full 360° rotation. Resolution approx 0.1 degrees
Adjuster Type	Three simple manual adjuster, 0.25 pitch (Model MDE217)
Stage travel	2 mm in X, Y and Z axes
Resolution	200 nm
Load capacity	4.5 kg
Arcuate Displacement	X axis 20 µm, Y and Z axes 14 µm (at maximum range of travel)
Optical axis	94 mm above the bottom of the stage
Objective mount	Removable stainless steel sleeve with RMS thread (0.800"-36). Allows on- axis adjustment and exchange of objectives or suitably mounted aspheric or ball lenses

Options

Left-handed version (to special order) Custom sized V-grooves

† Patent Nos. GB 2129955B & USA 4635887



ETB100 Fibre to Fibre Alignment Block



Elliot

- Can be used with index matching gel to minimise coupling loss
- Quick and easy mechanical coupling of two bare fibres without splicing
- Simple and economical design

Designed to allow two bare fibres to be coupled quickly and easily without the need for splicing in applications such as OTDR testing.



Elliot Gold[™] Series: 2 & 3-axis Rotation Modules

MDE183 Pitch and Yaw Stage with Simple Adjusters



ELLIOT MARTOCK

- Pitch and yaw adjustment about a single point in space
- \pm 3° range in pitch (θ Y), \pm 5° range in yaw (θ Z): Resolution 2.0 arc secs
- Rotation in a true arc no cross-talk
- Excellent long-term stability
 - Swing-out pointer identifies the centre of rotation
- Fits Elliot Gold[™] Series XYZ flexure stage to provide 5 & 6 axis operation
- Right or left-handed configuration available
- Add optional fibre or fibre array rotation holders to provide roll axis adjustment
- Standard fibre holders fit top plate

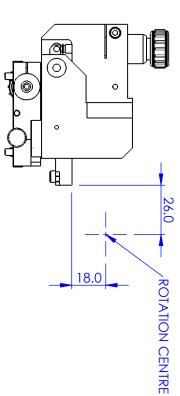
The MDE183 and MDE185 Rotation Stages add pitch and yaw adjustments to the Elliot Gold[™] Series XYZ flexure stages. Applicable to a wide range of fibre and device alignment tasks requiring the ultimate in flexibility and precision control.

The MDE183 pitch and yaw module provides a $\pm 3^{\circ}$ range in pitch and a $\pm 5^{\circ}$ range in yaw, with a resolution of 2.0 arc secs. The module has a locating slot to accept Elliot/Martock standard top plate accessories such as fibre holders allowing bare fibre, ribbon cable and connectorised fibre to be used with the rotation module. A locating tongue on the base interfaces with the top plate of the flexure stages. When fitted with a fibre rotator and attached to a stage, the module allows 6-axis manipulation of a fibre about a single point in space. A swing-out pointer identifies the rotation centre for ease of use.

The MDE183 and MDE185 can be used with various top plate accessories from the Elliot/Martock range. These stages can also be mounted on riser blocks for 94 mm or 125 mm optical axis height. The MDE190 riser block is used to extend the axis height of an MDE147 or MDE148 bracket to 125 mm for 5 or 6 axis fibre launch applications.

All accessories are compatible with the flexure stages. The optical axis height is 18 mm above the platform surface and on the centre line of the location slot. Where necessary a locating tongue forms part of the accessory. A standard clamp system is used and all accessories requiring attachment in this format are supplied with a clamp set.





31

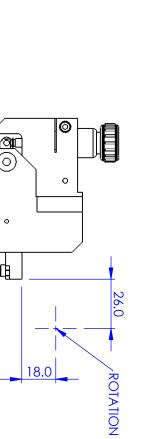
þ

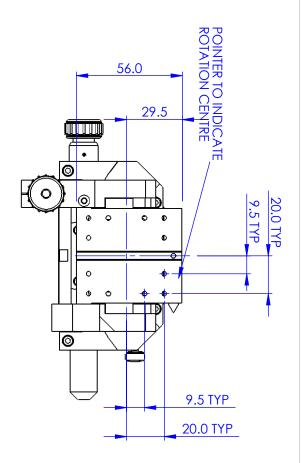
đ

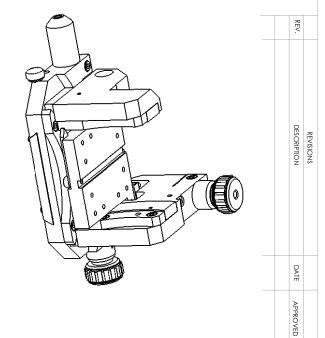
Ц

Ć

Π Ø









Elliot Gold[™] Series: 2 & 3-axis Rotation Modules

MDE185 Pitch and Yaw Stage with High Precision Adjusters



ELLIOT MARTOCK

- Pitch and yaw adjustment about a single point in space
- $\pm 3^{\circ}$ range in pitch (θY)
- $\pm 5^{\circ}$ range in yaw (θZ)
- Resolution < 0.1 arc secs
- Rotation in a true arc no cross-talk
- Excellent long-term stability
- Swing-out pointer identifies the centre of rotation
- Fits Elliot Gold[™] Series XYZ flexure stage to provide 5 & 6 axis operation
- Right or left-handed configuration available
- Add optional fibre or fibre array rotation holders to provide roll axis adjustment

The MDE183 and MDE185 Rotation Stages add pitch and yaw adjustments to the Elliot Gold[™] Series XYZ flexure stages. Applicable to a wide range of fibre and device alignment tasks requiring the ultimate in flexibility and precision control.

The MDE185 pitch and yaw module provides a $\pm 3^{\circ}$ range in pitch and a $\pm 5^{\circ}$ range in yaw, with a resolution of < 0.1 arc secs. The module has a locating slot to accept Elliot/Martock standard top plate accessories such as fibre holders allowing bare fibre, ribbon cable and connectorised fibre to be used with the rotation module. A locating tongue on the base interfaces with the top plate of the flexure stages. When fitted with a fibre rotator and attached to a stage, the module allows 6-axis manipulation of a fibre about a single point in space. A swing-out pointer identifies the rotation centre for ease of use.

The MDE183 and MDE185 can be used with various top plate accessories from the Elliot/Martock range. These stages can also be mounted on riser blocks for 94 mm or 125 mm optical axis height. The MDE190 riser block is used to extend the axis height of an MDE147 or MDE148 bracket to 125 mm for 5 or 6 axis fibre launch applications.

Specifications

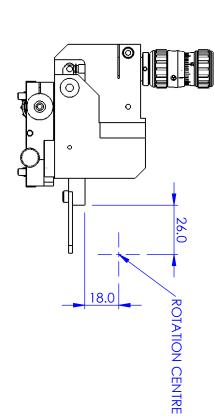
Configuration	Right handed version
Adjuster Type	2x High precision adjusters (Model MDE216)
Range	
θZ (yaw)	Coarse adjustment: $\pm 5^{\circ}$, Fine adjustment: $\pm 0.1^{\circ}$
θY (pitch)	Coarse adjustment: 3°, Fine adjustment ± 0.1°
Resolution	
θZ (yaw)	Coarse adjustment: 5.5 arc seconds, Fine adjustment: < 0.1 arc seconds
θY (pitch)	Coarse adjustment: 5.5 arc seconds, Fine adjustment < 0.1 arc seconds
Optical axis	125 mm above the bottom of an Elliot Gold™ Series XYZ flexure stage
Cross-talk	No cross-talk - Rotation in a true arc

Options

Alternative adjusters (simple, high precision, motorised) Left-handed version (to special order) Fibre holders Fibre rotators Fibre array rotator (MDE884LH) Includes Model MDE154 clamp set

† Patent Nos. GB 2152616B & USA 4617833





þ

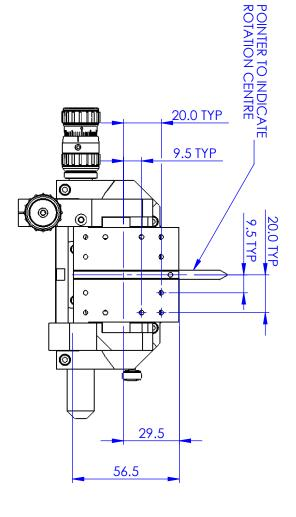
(| Ø

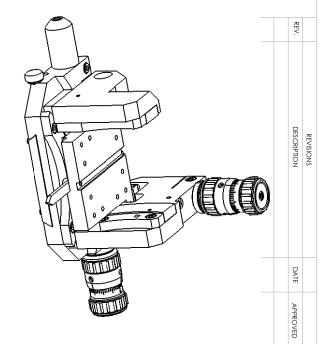
Ц

Ć

31

I







MDE717 High Precision Fibre Rotator



- Slotted design for easy insertion and removal of fibre
- Full 360° rotation
- Fine adjustment screw with 5 arc seconds resolution
- V-block preset on axis with < 1 µm concentricity error
- V-block can be re-centred by user
- Integrates with Elliot Gold[™] series flexure stages

ELLIOT MARTOCK

Designed for the most demanding rotation and alignment of angular sensitive components. It can be used anywhere that stable, accurate fibre rotation is needed.

The popular MDE717 fibre rotator is an updated version of the original and now offers the same highly accurate rotation in a more stable package.

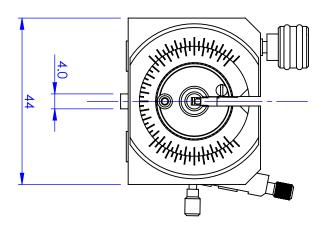
All accessories are compatible with the Elliot Gold[™] series flexure stages. The optical axis height is 18 mm above the platform surface and on the centre line of the location slot. Where necessary a locating tongue forms part of the accessory. A standard clamp system is used and is supplied with the flexure stages and accessory platforms. The clamp set (MDE154) is available separately if required.

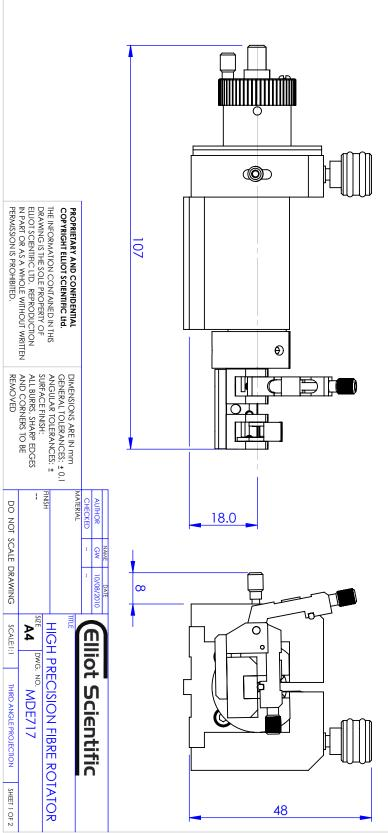
Specifications

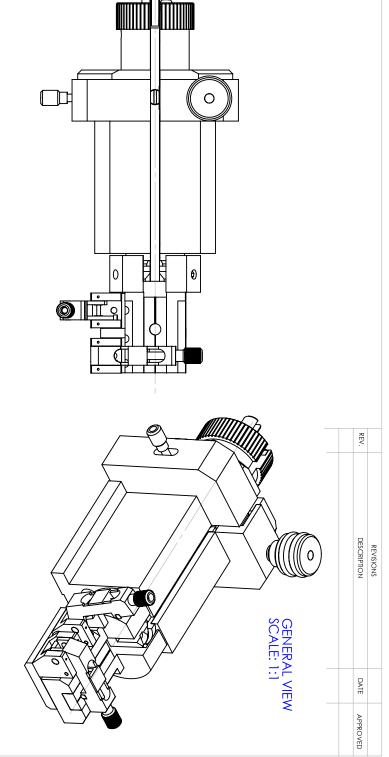
Rotation adjustment	360°	
Coarse adjustment	Engraved scale \pm 90°, vernier reads to 30 arc minutes	
Fine adjustment	Screw with 5 arc seconds resolution	
Range	± 5°	
Fibre fixturing	Fibre held in double V-groove by two clamp arms	
Clamp load	Adjustable 25 g to 125 g	
V-block preset on axis with < 1 μ m concentricity error		
V-block can be re-centred by user		
Standard V-groove for 125/250 µm fitted		
Split spring sleeve retains fibre in slot at the control end and prevents fouling during rotation		

Options

V-groove custom sizes available OEM upgrade kits for fusion splicers to facilitate splicing of PM fibre Connectorised fibre version Custom configuration compatible with fibre chucks Clamp set (Model MDE154)









Elliot Gold[™] Series: Fibre Rotators

MDE235 Motorised Fibre Rotator



ELLIOT MARTOCK

- Slotted design for easy insertion and removal of fibre
- Full 360° rotation
- Integral stepper motor drive
- Resolution <0.01 degrees
- Fibre held in variable-force V-groove clamps
- Standard V-groove for 125/250 µm fitted
- (Custom sizes available)
- V-block preset on axis with < 1 µm concentricity error
- Stepper drive controllers available with LabVIEW[™] drivers
- Integrates with Elliot Gold[™] series flexure stages

The MDE235 is a motorised version of the MDE717 fibre rotator. It includes all the features of the original with the addition of a smooth and accurate stepper motor drive. Designed for the demanding rotation and alignment of angular sensitive components. It can be used anywhere that stable, accurate fibre rotation is needed.

Specifications

ActuatorStepper motorRotation adjustmentContinuous 360°Resolution< 0.01° with full step controller</td>Fibre fixturingFibre held in V-groove by two variable force clamp armsClamp loadAdjustable 25 g to 125 gV-block preset on axis with < 1 µm concentricity error</td>Standard V-groove for 125/250 µm fittedSplit spring sleeve retains fibre in slot at the control endStandard V-groove for 125/250 µm fitted

Options

V-groove custom sizes available OEM upgrade kits for fusion splicers to facilitate splicing of PM fibre Custom versions compatible with fibre chucks



International Distributors

EMEA & North America

Applied Laser Technology De Dintel 2 NL-5684 PS Best The Netherlands

Tel: +31 (0)499 375 375 Web: www.alt.nl Email: info@alt.nl

France

Benelux

Optoprim 21-23 rue Aristide Briand 92170 Vanves France

Tel: +33 (0)141 90 61 80 Fax: +33 (0)141 90 61 89 Web: www.optoprim.com Email: info@optoprim.com

Germany

Optoprim GmbH Robert-Bosch-Str. 10 D-86899 Landsberg am Lech Germany

Tel: +49 0 8191 985199 0 Fax: +49 0 8191 985199 99 Web: www.optoprim.com Email: info@optoprim.de

Italy

dB Electronic Instruments S.r.I. Via Teano,2 20161 Milano Italy

Tel: +39 02 64 69 341 Fax: +39 02 64 56 632 Web: www.db-electronic.it Email: sales@dblaser.it

Canada

Simbol Test Systems 616 Auguste-Mondoux Gatineau, Quebec Canada J9J 3K3

Tel: +1 819 770 7771 Fax: +1 819 770 7772 Web: www.simbol.ca or www.assetrelay.com

Opton Laser International

Parc Club Orsay Université 29, rue Jean Rostand 91893 Orsay Cedex France

Tel: +33 (0)169 41 04 05 Fax: +33 (0)169 41 32 90 Web: www.optonlaser.com Email: ventes@optonlaser.com

Israel

Rosh Electroptics P.O.B 2667 Netanya 4212601 Israel

Tel: +972 9862 7401 Fax: +972 9861 6185 Web: www.roshelop.co.il Email: info@roshelop.co.il

Spain

Laser Technology S.L Poligono "La Baileta" Can Xinxa Calle B - Nave 8 Cabrils - Barcelona 08348 Spain

Tel: +34 93 750 0121 Web: www.laser-technology.com Email: info@laser-technology.com



Switzerland

GMP SA Laser and Photonics 17 Av. des Baumettes

CH 1020 Renens/Lausanne Switzerland

Tel: +41 21 633 21 21 Web: www.gmp.ch Email: info@gmp.ch

USA

Lightspeed Technologies Inc. P.O. Box 110161 Campbell CA 95011-0161 USA

Tel: +1 408 761 0062 Fax: +1 408 378 3629 Web: www.light-speed-tech.com Email: sales@light-speed-tech.com

Far East

China

ETSC Technologies

9/F Building 1, SBI, Dongxin Road East Lake Hi-Tech Development Zone Wuhan Hubei , 430074 China

Tel: +86 27 878 07925 Fax: +86 27 878 07133 Web: www.etsc-tech.com Email: huiwinw@etsc-tech.com

Korea

MMT Co.,Ltd (Micro Motion Technology) 173-282, Gajwa-Dong Seo-Gu Incheon 404-250 Korea

Tel: +82 32 710 8800 Fax: +82 32 710 8810 Web: www.micromt.com Email: mmt@micromt.com

Taiwan

Unice E-O Service Inc. No.5, Andong Road Chung Li Industrial Park Chung Li City Taoyuan County 32063 Taiwan

Tel: +886 3 462 6569 Fax: +886 3 462 5586 Web: www.unice.com.tw Email: unicehq@unice.com.tw

Japan

TEM

Dai-2 Sato Building 42-21 Chigasaki Chuo, Tsuzuki ku Yokohama-shi 224-0032 Japan

Tel: +81 45 949 6092 Fax: +81 45 949 6903 Web: www.temlaser.com Email: info@temlaser.com

Singapore

Precision Technologies Pte Ltd 211 Henderson Road #13-02 Henderson Industrial Park Singapore 159552

Tel: +65 6273 4573 Fax: +65 6273 8898 Web: www.pretech.com.sg Email: comms2@pretech.com.sg